DAILY COTTON REPORT

6 Nov 2023

- COTTON
- COCUDAKL
- KAPAS

Kedia Stock & Commodities Research Pvt. Ltd.



Research Advisory | White Labelling | Digital Marketing

DAILY COTTON UPDATE

6 Nov 2023

KEDIA ADVISORY

Cotton Complex

Commodity	Expiry	Open	High	Low	Close	% Change
COTTONCANDY	30-Nov-23	58360.00	58600.00	58360.00	58460.00	-0.27
COTTONCANDY	31-Jan-24	59300.00	59300.00	59240.00	59280.00	0.51
COCUDAKL	20-Dec-23	2,987.00	2,988.00	2,910.00	2,939.00	-0.54
COCUDAKL	19-Jan-24	2,900.00	2,918.00	2,837.00	2,863.00	-0.76
KAPAS	30-Apr-24	1,622.00	1,625.00	1,608.50	1,614.00	-0.31

International Rates

Commodity	Price	Open	High	Low	% Chg
US COTTON	79.62	79.80	80.50	79.20	-0.23
ZCE COTTON	15675.00	15650.00	15800.00	15620.00	0.67
ZCE COTTON YARN	22260.00	22260.00	22260.00	22260.00	0.91
USDINR	83.27	83.33	83.26	83.31	-0.01


Cotton candy prices experienced a slight dip of -0.27%, settling at 58,460, largely attributed to profit booking following a recent price increase. The decline comes as India's cotton production for the 2023/24 season is expected to fall by 7.5% to 29.5 million bales due to lower planted area and the impact of El Nino weather conditions, according to the CAI. The CAI also noted that imports of cotton could increase to 2.2 million bales in the current marketing year, starting from October 1, compared to 1.25 million bales in the previous year. The USDA's October WASDE report supports this downward trend in cotton production, as it lowered the U.S. production forecast for 2023/24 to 12.8 million bales due to reduced yields in Texas. A significant development in the global cotton landscape is the projection that Brazil's cotton production in 2023/24 is expected to surpass that of the United States for the first time. India's own cotton production for the 2022-23 season was slightly revised upwards by the CAI to 31.8 million bales, but this remains lower than the government's estimate of 34.3 million bales. Looking ahead to the 2023-24 season, the Indian Cotton Federation anticipates a production of 33-34 million bales. From a technical perspective, the cotton candy market is currently witnessing long liquidation, with a 2.86% drop in open interest, settling at 102, while prices declined by -160 rupees. Support levels for cotton candy stand at 58,340 and 58,230, with resistance likely at 58,580, and a move above this level could see prices testing 58,710.

Disclaimer: http://bit.ly/2ziDavw



in @kediaadvisory





Spot Rates

Commodity	Location	Price	% Chg
29 mm Cotton	राजकोट	27,316.15	0.22
29 mm Cotton	कादी	27,249.70	-0.39

Open Interest Snapshot

Commodity	Expiry	% Change	% Oi Change	Oi Status
COTTONCANDY	30-Nov-23	-0.27	-2.86	Long Liquidation

Technical Chart




BUY COTTONCANDY NOV @ 58400 SL 58100 TGT 58800-59000. MCX

Trading Levels

Commodity	Expiry	Close	R2	R1	PP	S1	\$2
COTTONCANDY	30-Nov-23	58460.00	58710.00	58580.00	58470.00	58340.00	58230.00
COTTONCANDY	31-Jan-24	59280.00	59330.00	59300.00	59270.00	59240.00	59210.00

Disclaimer: http://bit.ly/2ziDavw





Spot Rates

Commodity	Location	Price	% Chg
Cotton Seed Oilcake	आकोला	2,693.35	-1.01
Cotton Seed Oilcake	कादी	2,730.20	-0.22

Open Interest Snapshot

Commodity	Expiry	% Change	% Oi Change	Oi Status
COCUDAKL	20-Dec-23	-0.54	-0.89	Long Liquidation
COCUDAKL	19-Jan-24	-0.76	-3.03	Long Liquidation





SELL COCUDAKL DEC @ 2960 SL 3000 TGT 2900-2860. NCDEX

Trading Levels

Commodity	Expiry	Close	R2	R1	PP	S1	S2
COCUDAKL	20-Dec-23	2,939.00	3024.00	2946.00	2946.00	2904.00	2868.00
COCUDAKL	19-Jan-24	2,863.00	2954.00	2873.00	2873.00	2828.00	2792.00

Disclaimer: http://bit.ly/2ziDavw





Spot Rates

Commodity	Location	Price	% Chg
Kapas	राजकोट	1,451.55	0.2
Kapas	कादी	1,459.85	0.01

Open Interest Snapshot

Commodity	Expiry	% Change	% Oi Change	Oi Status
KAPAS	30-Apr-24	-0.31	1.12	Long Liquidation




BUY KAPAS APR @ 1605 SL 1595 TGT 1625-1640. NCDEX

Trading Levels

Commodity	Expiry	Close	R2	R1	PP	S1	S2
KAPAS	30-Apr-24	1,614.00	1633.00	1624.00	1616.00	1607.00	1599.00

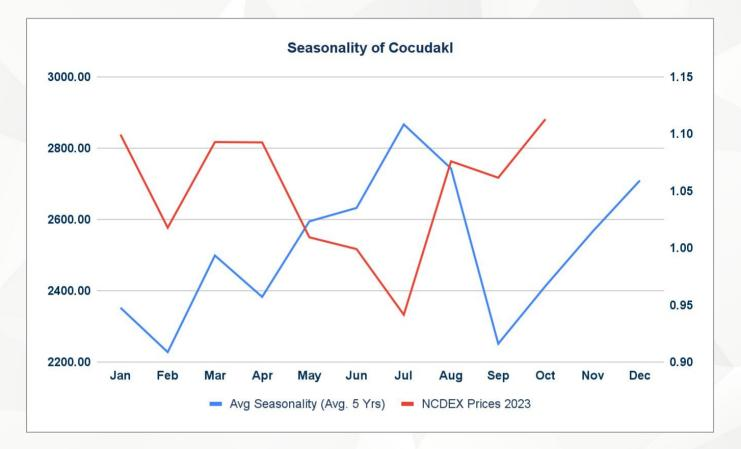


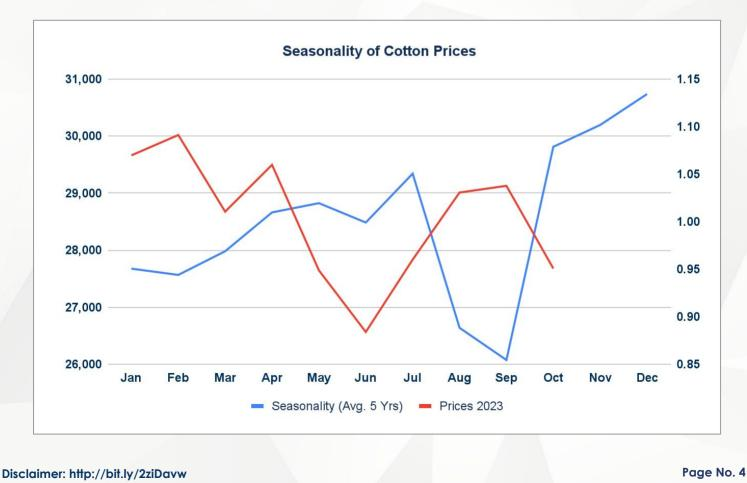




Seasonality 6 Nov 2023

KEDIA ADVISORY





/kediaadvisory

in @kediaadvisory

@kediaadvisory



DISCLAIMER

This Report is prepared and distributed by Kedia Stocks & Commodities Research Pvt Ltd. Our SEBI REGISTRATION NUMBER - INH000006156. for information purposes only. The recommendations, if any, made herein are expressions of views and/or opinions and should not be deemed or construed to be neither advice for the purpose of purchase or sale through KSCRPL nor any solicitation or offering of any investment /trading opportunity. These information/opinions/ views are not meant to serve as a professional investment guide for the readers. No action is solicited based upon the information provided herein. Recipients of this Report should rely on information/data arising out of their own investigations. Readers are advised to seek independent professional advice and arrive at an informed trading/investment decision before executing any trades or making any investments. This Report has been prepared on the basis of publicly available information, internally developed data and other sources believed by KSCRPL to be reliable. KSCRPL or its directors, employees, affiliates or representatives do not assume any responsibility for or warrant the accuracy, completeness, adequacy and reliability of such information/opinions/ views. While due care has been taken to ensure that the disclosures and opinions given are fair and reasonable, none of the directors, employees, affiliates or representatives of KSCRPL shall be liable for any direct, indirect, special, incidental, consequential, punitive or exemplary damages, including lost profits arising in any way whatsoever from the information/opinions/views contained in this Report. The possession, circulation and/or distribution of this Report may be restricted or regulated in certain jurisdictions by appropriate laws. No action has been or will be taken by KSCRPL in any jurisdiction (other than India), where any action for such purpose (s) is required. Accordingly, this Report shall not be possessed, circulated and/ or distributed in any such country or jurisdiction unless such action is in compliance with all applicable laws and regulations of such country or jurisdiction. KSCRPL requires such a recipient to inform himself about and to observe any restrictions at his own expense, without any liability to KSCRPL. Any dispute arising out of this Report shall be subject to the exclusive jurisdiction of the Courts in India.

KEDIA ADVISORY

KEDIA STOCKS & COMMODITIES RESEARCH PVT LTD

Mumbai, India SEBI REGISTRATION NUMBER - INH000006156 For more details, please contact: +91 93234 06035 / 96195 51022 Email: info@kediaadvisory.com

Regd.Off.: 1, 2, 3 & 4, 1st Floor, Tulip Bldg, Flower Valley Complex, Khadakpada Circle, Kalyan-(W), Mumbai-421301